

2018 marked the lowest juvenile crime rate since North Carolina began reporting juvenile data.

16.18
complaints per every
1,000 kids in the state
of North Carolina

## Complaints Received and Delinquency Rate (CY 2010-2018)

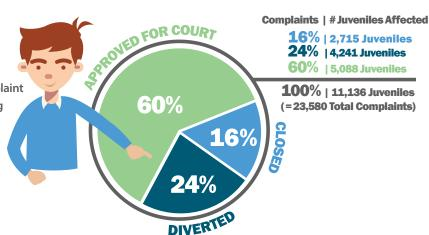




# Juvenile Justice 2018 Statistical Snapshot

## 2018 Juvenile Intake

Juveniles can receive multiple outcomes (e.g., a complaint that was originally diverted, could later result in being approved for court). In 2018, these scenarios led to a juvenile count for the "APPROVED FOR COURT," "DIVERTED" and "CLOSED" classifications to total 11,136 youth, with 23,580 filed complaints.



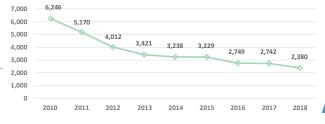
# SINCE 2010 The number of NC youth committed to youth development centers has decreased The number of NC youth admitted to detention centers has decreased %

# Juvenile Confinement Rate Trends in North Carolina

Youth Development Center Commitments 2010-2018

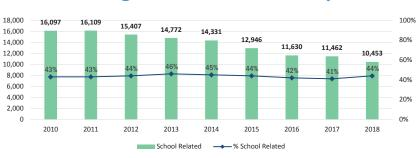


### **Detention Center Admission Trends 2010-2018**





## **Percentage of School-Based Complaints**





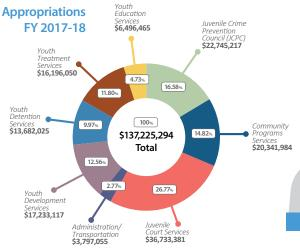
2018 Community-based programs offered successful alternatives to committment for high-risk youth. JCPC programs served 21,248 youth last year.



At-Risk Recidivism Rate:

21%

3-years post-admission



Juvenile Justice has 1,294 employees. 1,007 of those are certified staff working within Court Services or Facilities Operations.



Community Programs: 23 Staff

Court Services: 535 Staff

Facility Services: 667 Staff

\*includes education/health/clinical

Transportation Services: 55 Staff
Administration: 14 Staff

Total: 1,294 Staff

