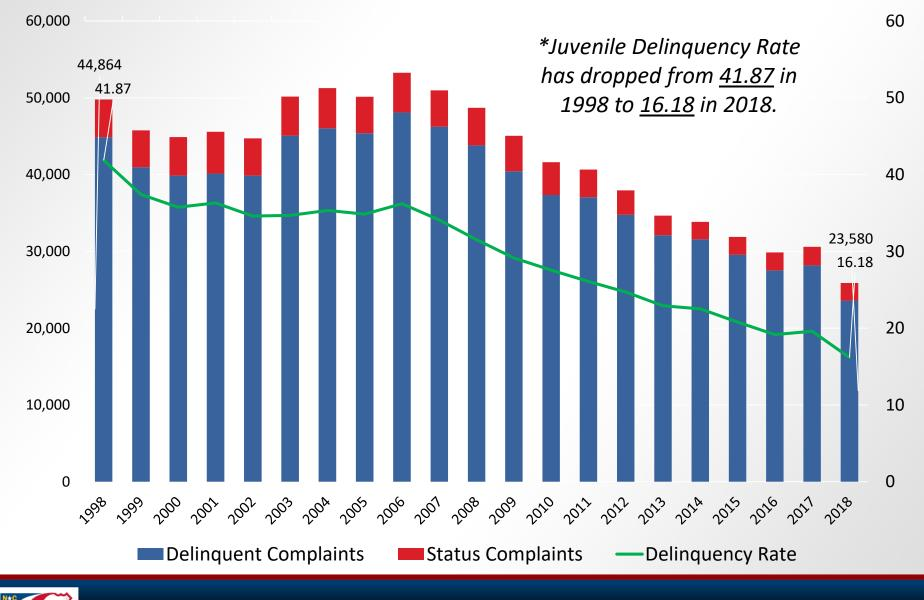


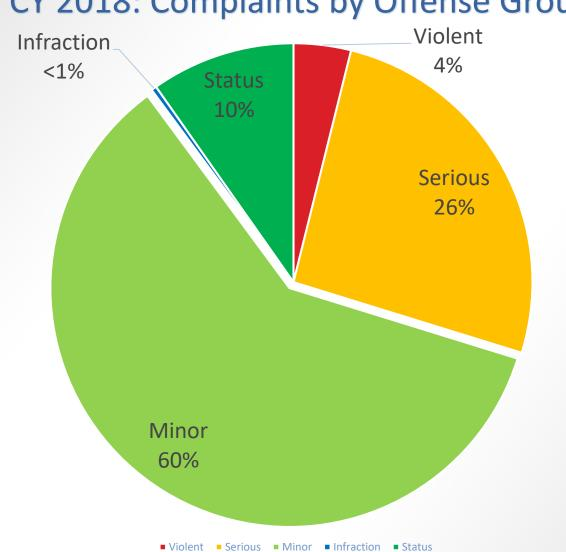
Raise the Age

William L. Lassiter, Deputy Secretary for Juvenile Justice

1

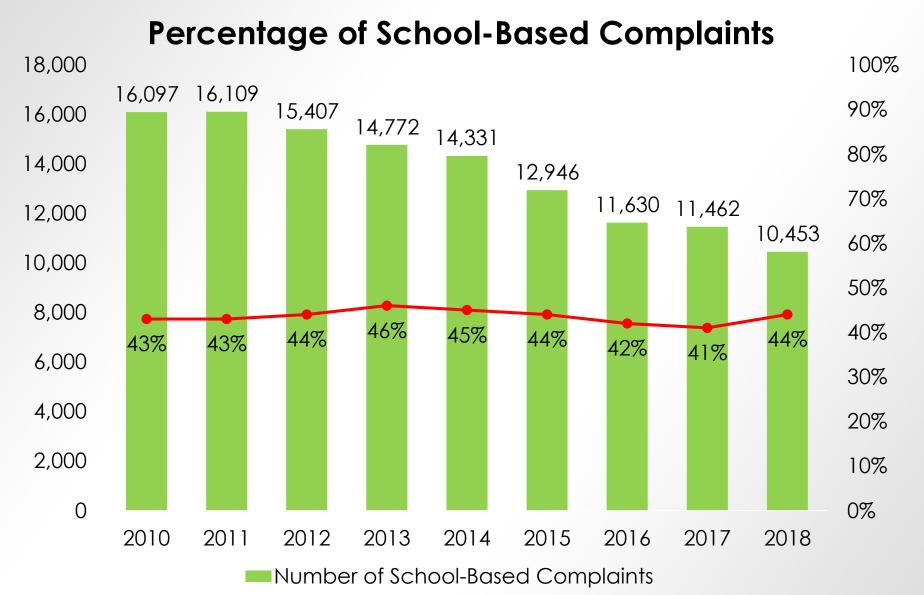
History of Juvenile Complaints in NC (1998-2018)





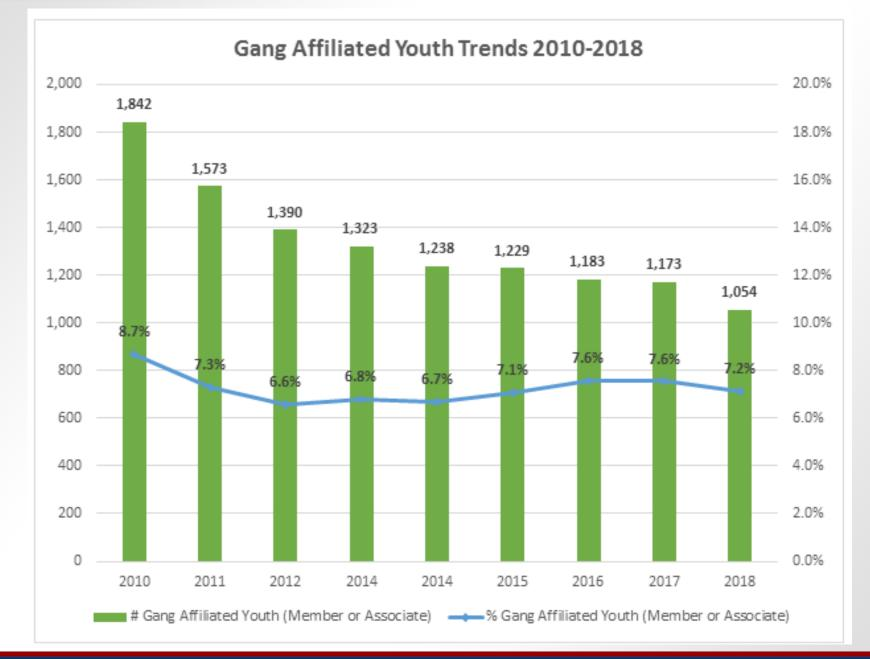






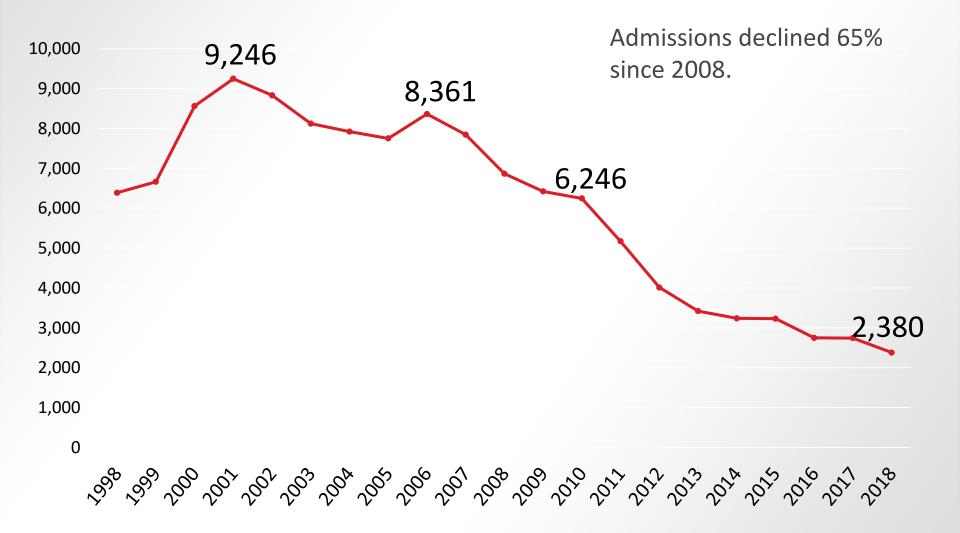
Percentage of School-Based Complaints





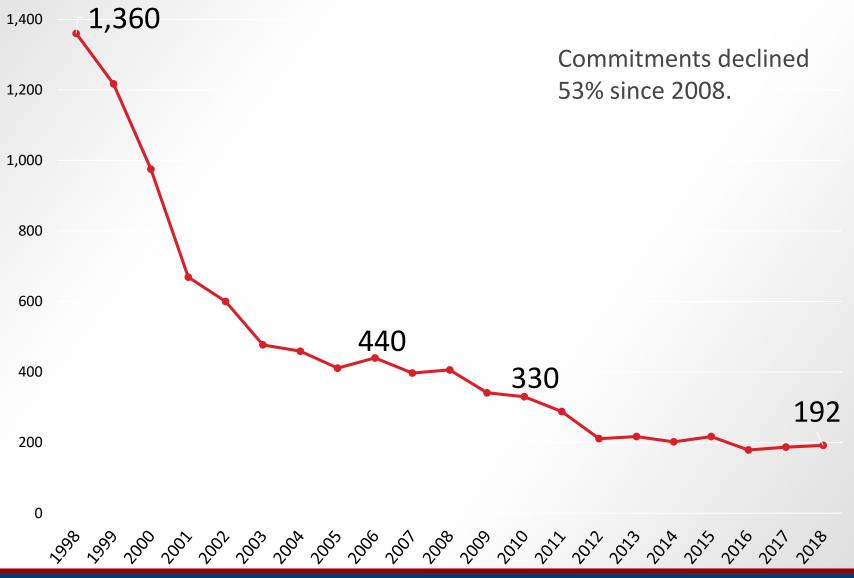


Trends in Juvenile Detention Center Admissions (1998-2018)





Trends in Youth Development Center Commitments (1998-2018)

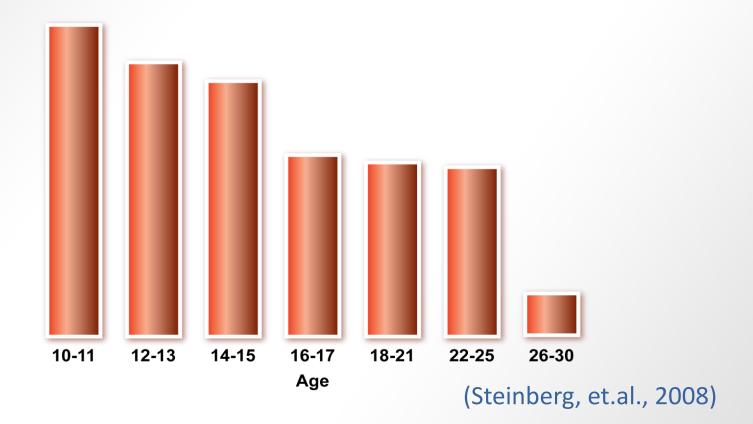




- Make NC safer
- Reduce recidivism
- Economic savings
- Juvenile employability
- Parental inclusion in process, strengthening families
- Professionals in juvenile treatment & intervention
- Other states' positive experiences
- Supported by science
- Consistent with recent legal decisions

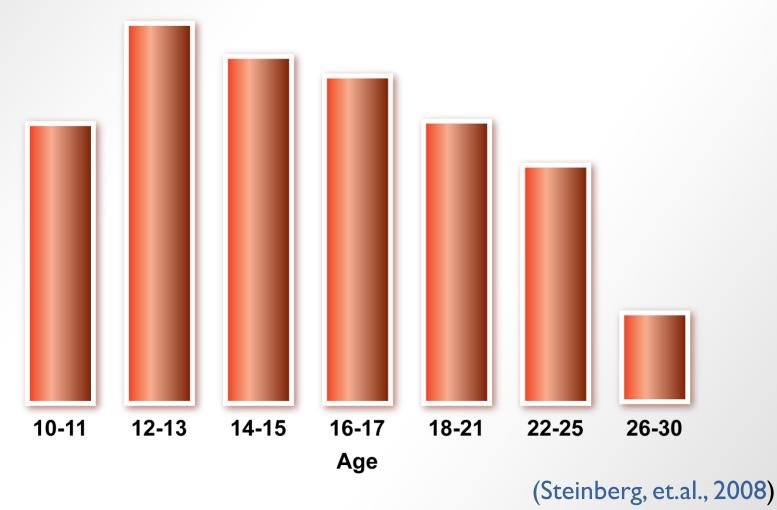


Impulsivity Declines with Age



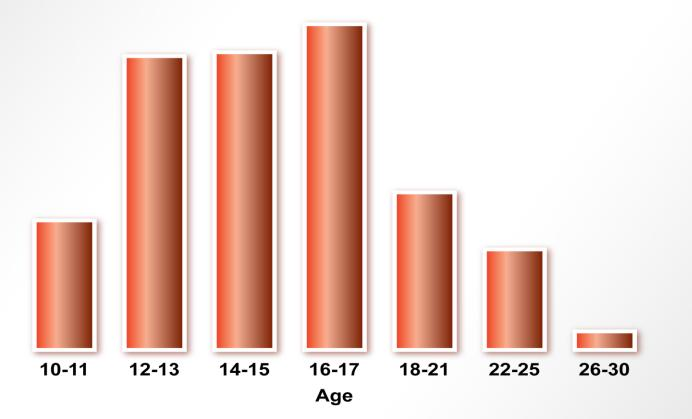


Sensation-seeking Declines with Age





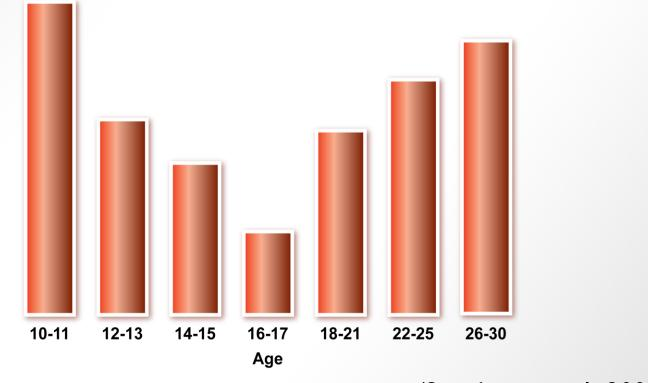
Preferences for Risk Peaks in Mid-Adolescence



(Steinberg, et al., 2009)



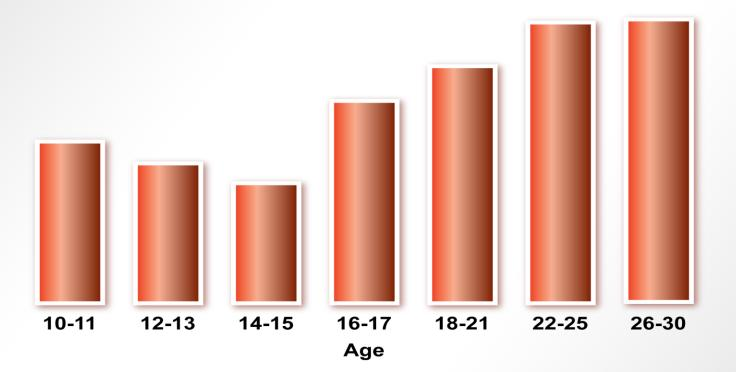
Risk Perception Declines and then Increases After Mid-Adolescence



(Steinberg, et al., 2009)



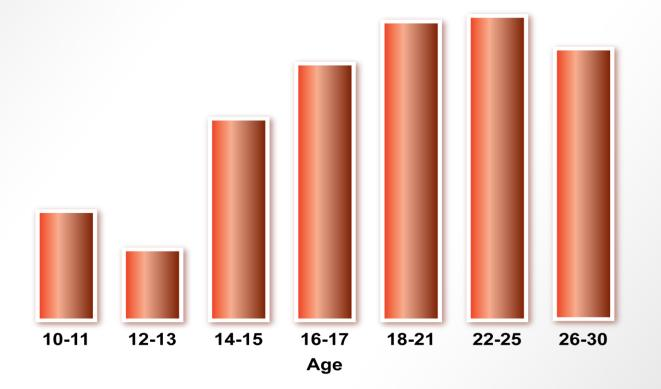
Future Orientation Increases with Age



(Steinberg, et al., 2009)

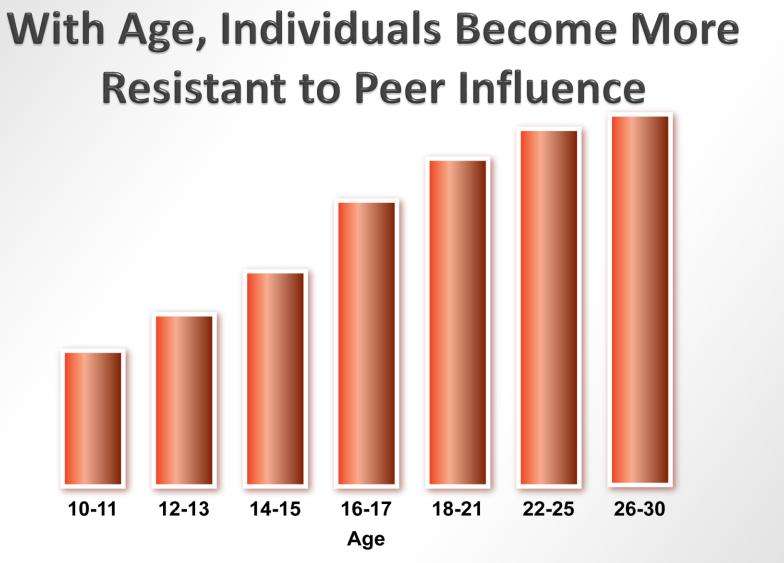


Older Individuals Are More Willing to Delay Gratification



(Steinberg, et al., 2009)





(Steinberg & Monahan, 2007)



Juvenile Age Increase

Effective Dec. 1, 2019

- New definition of "delinquent juvenile" includes 16 and 17year-olds who commit crimes, infractions, or indirect contempt by a juvenile, but *excludes motor vehicle offenses*
- Also excludes juveniles who:
 - 1. are 18 and older;
 - 2. have been transferred to and convicted in superior court; and
 - 3. have been convicted of a felony or misdemeanor, including motor vehicle offenses, in district or superior court



Expedited Transfer for 16 & 17 y.o.

Effective Dec. 1, 2019

- For Class A-G felonies, transfer is mandatory upon:
 - o notice of an indictment, or
 - a finding of probable cause after notice and a hearing
- For Class H or I felonies, transfer requires a transfer hearing







Maximum Age of Jurisdiction

Effective Dec. 1, 2019

- For 16-year-olds, until age 19
- For 17-year-olds, until age 20

Beyond maximum age of jurisdiction,

 Court has indefinite jurisdiction over felonies and related misdemeanors to either transfer the case to Superior Court or dismiss the petition



Juvenile Gang Suppression

- JCC's must begin conducting gang assessments during intake
- Results of the gang assessment become part of JCC's record
- New G.S. 7B-2508.1 defines "criminal gang," "criminal gang activity," & "criminal gang member"
- <u>Requires</u> enhancement of juvenile's disposition level, if court finds offense was committed as part of criminal gang activity



Gang Enhancement

Potential Questions

- New G.S. 7B-2508(g1) does not set forth:
 - Method of proof?
 - Burden of proof?
- JJAC recommended "beyond a reasonable doubt" as the court finding for the gang enhancement
 - Recommendation appears in H609 & S413
 - S413 also contains new scope: administer gang assessment to youth 12 and older



Greater Protections for Victims

Effective Oct. 1, 2017

Victims

- Must be notified of filing decision, reasons for the decision, and whether matter was closed, diverted, or retained;
- Must be notified of right to have prosecutor review filing decision under amended G.S. 7B-1704 and G.S. 7B-1705; and
- Under new G.S. 143B-806(b)(14a), DJJ developed system for informing victims about status of pending complaints and right to review the filing decision.



Greater LEO Access to Information

Effective Oct. 1, 2017

- DJJ began tracking "consultations with law enforcement" that do not result in the filing of a petition per amended 7B-3001(a)
- Duty to share info. applies to:
 - Juvenile's delinquency record & consultations with LEO's
 - When requested for the purpose of assisting LEO's during the investigation of an incident that could lead to the filing of a complaint

Certain Limitations Apply:

- LEO's may not obtain records from JCC's
- LEO's must maintain confidentiality of any information shared



JWise Access

Effective July 1, 2018

- AOC expanded access to JWise to include prosecutors and juvenile defense attorneys
- Access is limited to records related to juvenile delinquency proceedings
- AOC developed statewide inquiry access for JWise users



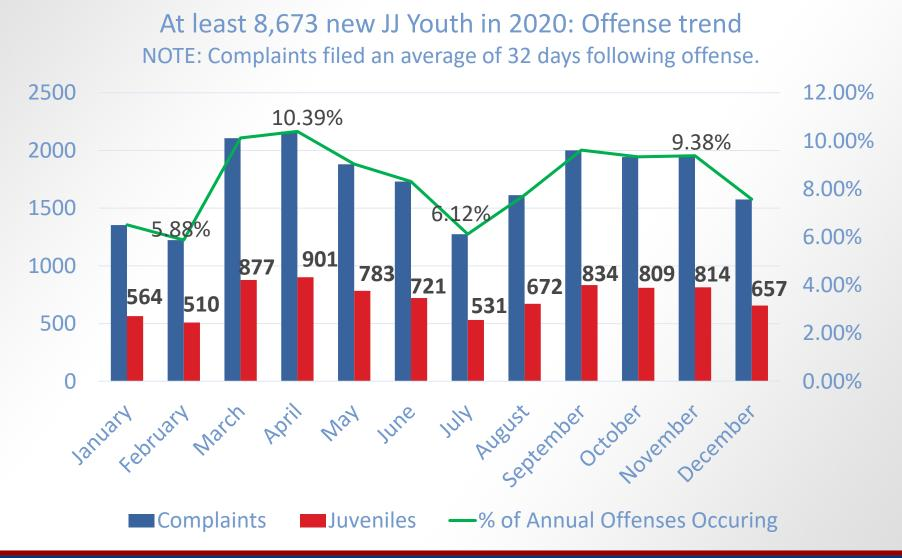
Juvenile Jurisdiction Advisory Committee

- > 21-member committee
- Monitors
 implementation
- JJ staffs JJAC
- JJAC terminates 2/2023 or upon filing of final report (earliest)





New complaints will enter slowly over time





Successes, Challenges, and Opportunities: Workgroups

- Stakeholder Forums (complete)
- Safety
- Transportation
- Law Enforcement Training
- JCPC Funding Allocation
- Facility Design
- YDC & DC Programming
- Re-Entry/Step down services
- Education
- Mental Health & Substance Abuse
- Health Care Services



JJAC Recommendations

[•]Note: Figures <u>only</u> include DPS-specific RtA items

| | 2019-20 | | | | | 2020-21 | | | | | |
|---------------------------|---------|----|------------|---------------|------------|---------|----|------------|----------------|------------|--|
| Column1 | FTEs | | Recurring | Non-recurring | | FTEs2 | | Recurring2 | Non-recurring2 | | |
| Court Services | 190 | \$ | 5,841,449 | \$ | 3,471,142 | 43 | \$ | 16,287,693 | \$ | 737,451 | |
| Community Programs | | | | | | | | | | | |
| JCPC Aid | 0 | \$ | 8,800,000 | | | | \$ | 8,800,000 | | | |
| JCPC Admin | 11 | \$ | 907,146 | \$ | 165,627 | | \$ | 907,146 | | | |
| Contractual | 1 | \$ | 11,088,936 | \$ | 341,943 | 1 | \$ | 11,212,245 | \$ | 5,057 | |
| Transportation | 15 | \$ | 1,213,194 | \$ | 1,044,000 | | \$ | 1,213,194 | | | |
| Facilities | | | | | | | | | | | |
| Detention Operating | 0 | \$ | 6,679,500 | | | | \$ | 13,359,000 | | | |
| Capital -Richmond | 0 | | | \$ | 1,000,000 | | | | \$ | 4,825,000 | |
| Capital - Perquimans | 0 | | | \$ | 1,731,000 | | | | | | |
| CA Dillon | 38 | \$ | 1,552,446 | \$ | 322,000 | | \$ | 2,343,123 | | | |
| Education/Vocational | 4 | \$ | 505,086 | \$ | 108,228 | | \$ | 455,086 | | | |
| Facility Administration | 7 | \$ | 497,692 | \$ | 35,399 | | \$ | 497,692 | | | |
| Training/Data/IT/HR | 17 | \$ | 2,100,262 | \$ | 195,969 | | \$ | 2,100,262 | | | |
| | | \$ | 39,185,711 | \$ | 8,415,308 | | \$ | 57,175,441 | \$ | 5,567,508 | |
| | 283 | | | \$ | 47,601,019 | 44 | | | \$ | 62,742,949 | |

*Juvenile Justice will request operating costs for Rockingham for 2021-2022 (Feb 15, 2022 opening). Those costs are not included in this cost summary. Note: The table includes only Juvenile Justice state costs for implementation of the Juvenile Justice Reinvestment Act. It does not include the county portion of detention costs (\$122 per youth per day of detainment), which equates to \$13,359,000 annualized. The county and State equally split the cost of juvenile detention (\$244 per youth per day of detainment).



Governor's Budget

| | 2019-20 | | | | 2020-21 | | | | | | |
|---------------------------|---------|--------------------|-----|------------|---------|--------|--------------|-----|-------------|--|--|
| Column1 | FTEs | Recurring | Non | -recurring | FTEs2 | Ree | curring2 | Non | -recurring2 | | |
| Court Services | 97 | Undefined/Flexible | | | | Undefi | ned/Flexible | | | | |
| Community Programs | | | | | | | | | | | |
| JCPC Aid | | | | | | | | | | | |
| JCPC Admin | 6 | | | | | | | | | | |
| Contractual | | | | | | | | | | | |
| Transportation | 8 | | | | | | | | | | |
| Facilities | | | | | | | | | | | |
| Detention Operating | | | | | | | | | | | |
| Capital -Richmond | | | | | | | | | | | |
| Capital - Perquimans | | | | | | | | | | | |
| CA Dillon | 49 | | | | | | | | | | |
| Education/Vocational | | | | | | | | | | | |
| Facility Administration | | | | | | | | | | | |
| Training/Data/IT/HR | 9 | | | | | | | | | | |
| | | \$ 20,515,000 | \$ | 5,550,000 | | \$ | 35,700,000 | | | | |
| | 184 | | \$ | 26,065,000 | 184 | | | \$ | 35,700,000 | | |



House Budget

| | | 2019-20 | | | | | 2020-21 | | | | | |
|---------------------------|------|---------|------------|----|---------------|-------|---------|------------|----|--------------|--|--|
| Column1 | FTEs | | Recurring | Ν | lon-recurring | FTEs2 | | Recurring2 | No | n-recurring2 | | |
| Court Services | 97 | \$ | 3,082,600 | \$ | 1,980,000 | 97 | \$ | 8,700,000 | | | | |
| Community Programs | | | | | | | | | | | | |
| JCPC Aid | C | \$ | 4,400,000 | | | 0 | \$ | 8,800,000 | | | | |
| JCPC Admin | 5 | \$ | 250,000 | \$ | 80,000 | 5 | \$ | 400,000 | | | | |
| Contractual | 1 | \$ | 6,500,000 | \$ | 350,000 | 1 | \$ | 11,100,000 | | | | |
| Transportation | 15 | \$ | 656,000 | \$ | 1,044,000 | 15 | \$ | 1,200,000 | | | | |
| Facilities | | | | | | | | | | | | |
| Detention Operating | C | \$ | 4,500,000 | | | 0 | \$ | 6,700,000 | | | | |
| Capital -Richmond | | | | | | | | | | | | |
| Capital - Perquimans | | | | | | | | | | | | |
| CA Dillon | 38 | \$ | 1,535,486 | \$ | 322,000 | 38 | \$ | 2,300,000 | | | | |
| Education/Vocational | 4 | \$ | 500,000 | \$ | 24,914 | 4 | \$ | 500,000 | | | | |
| Facility Administration | 7 | \$ | 500,000 | \$ | 40,000 | 7 | \$ | 500,000 | | | | |
| Training/Data/IT/HR | 17 | \$ | 1,700,000 | \$ | 200,000 | 17 | \$ | 2,100,000 | | | | |
| | | \$ | 23,624,086 | \$ | 4,040,914 | | \$ | 42,300,000 | \$ | - | | |
| | 184 | Ļ | | \$ | 27,665,000 | 184 | | | \$ | 42,300,000 | | |





