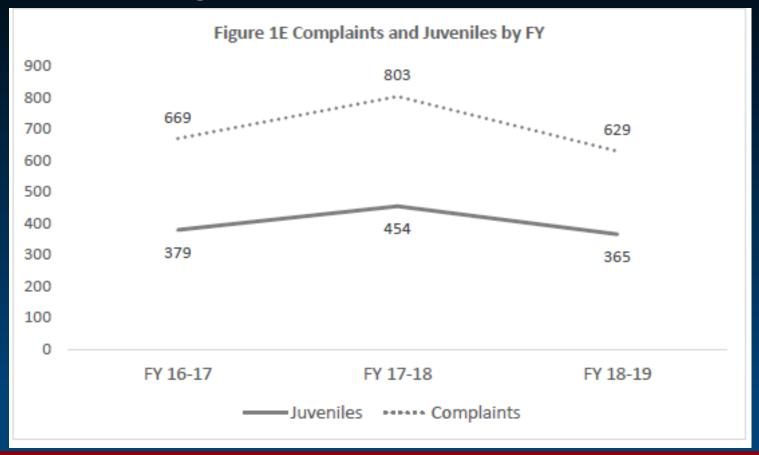
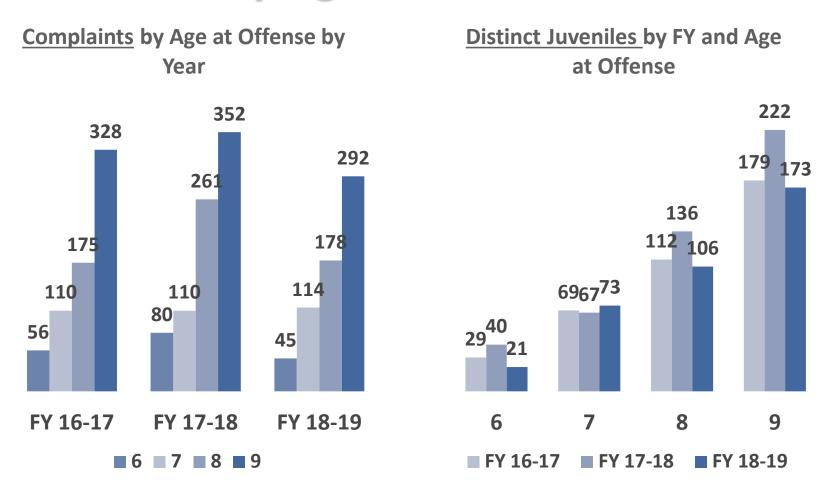
# Complaint Data: Juveniles Under Age 10

FY 16-17 through FY 18-19



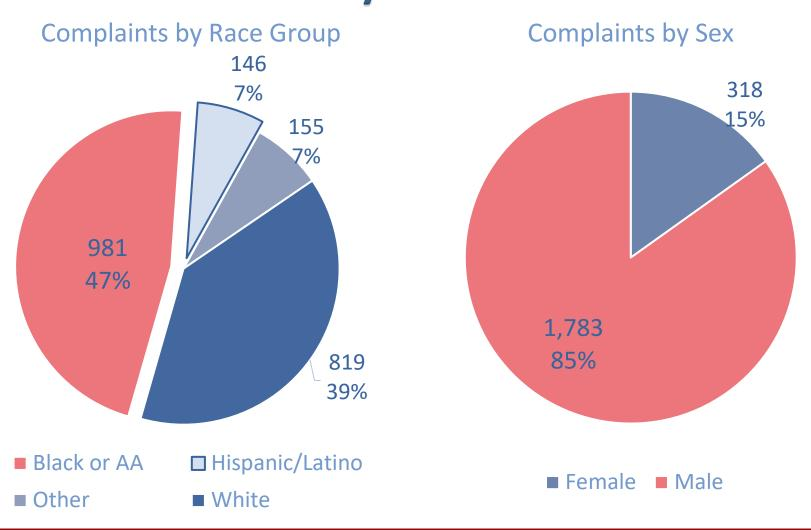


### Complaints Received & Distinct Juveniles By Age at Offense





### Complaints Received by Race & Sex for <10 year olds





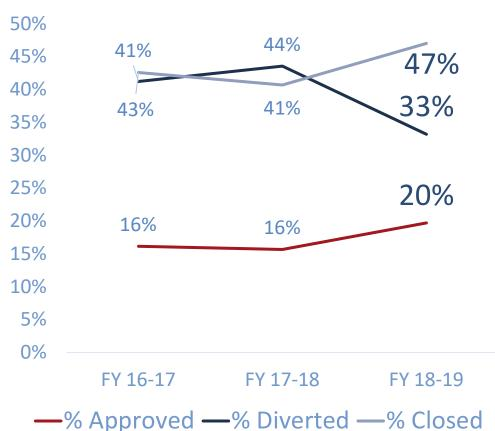
## School-Based Offenses (SBO's) by Age, 6-9 year olds

- ► 72% of complaints received during FY 16-17 through FY 18-19 were SBO's.
  - For youth age 6, SBO's were 92% of all offenses.
  - For youth age 7, SBO's were 81% of all offenses.
  - For youth age 8, SBO's were 74% of all offenses.
  - For youth age 9, SBO's were 64% of all offenses.



#### Intake Decisions for 6-9 year olds

#### Complaints by Decision - Percentage



- In every year reviewed, at least 80% of complaints were either closed or diverted at intake.
- 42 youth were placed on probation supervision across all included fiscal years, and 12 were placed on protective supervision.
- There were <u>no detention</u> admissions.



#### **Serious Offenses**

- Between FY 16-17 and FY 18-19, <u>29 distinct juveniles</u> presented with 58 A-G complaints.
  - 3 complaints were closed at intake and 2 were diverted at intake.
    - Neither diversion resulted in a post-diversion approval.
  - The remaining 53 complaints were approved for court.
  - Of these 53, 45 were dismissed and 8 were adjudicated.
    - All 8 adjudications, received for 6 distinct juveniles, were sex offenses.

